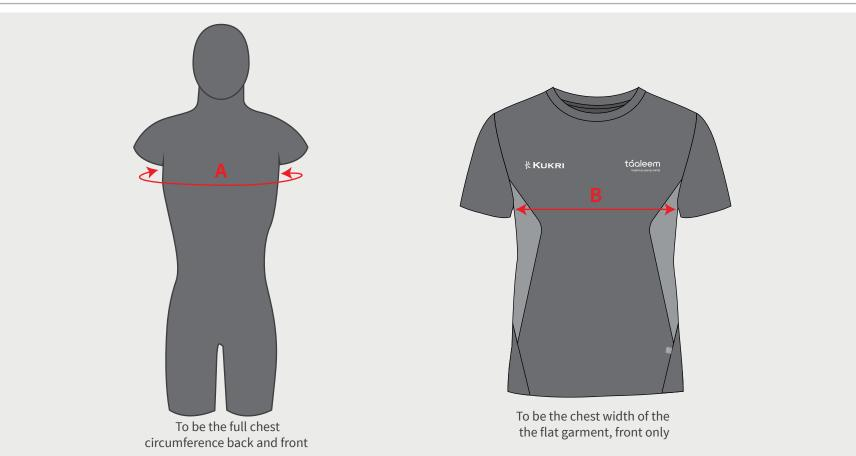
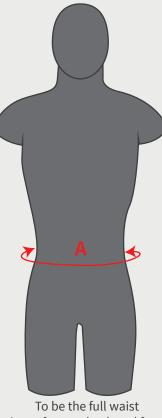
TAALEEM SIZE GUIDE - POLO'S & T-SHRTS



Chest measurement	³ /4	⁵ / ₆	7/8	⁹ / ₁₀	¹¹ / ₁₂	¹³ / ₁₄	2XS	XS	S	М	L	XL	2XL	3XL
A - To Fit (body measurement) Measure your full chest and find the closest size	22in	24in	25in	27in	29in	31in	34in	36in	38in	40in	42in	44in	46in	48in
B - Actual top measurement measure a smilar item of clothing * from your wardrobe and find the closest size	34 _{cm}	36 cm	39 cm	41 cm	44 cm	46 cm	45cm	48 cm	50 cm	53 cm	55cm	58 cm	60 cm	63 cm

* A similar item of clothing would be a t-shirt worn as a first layer, not a jumber or jacket.

TAALEEM SIZE GUIDE - SHORTS & PANTS



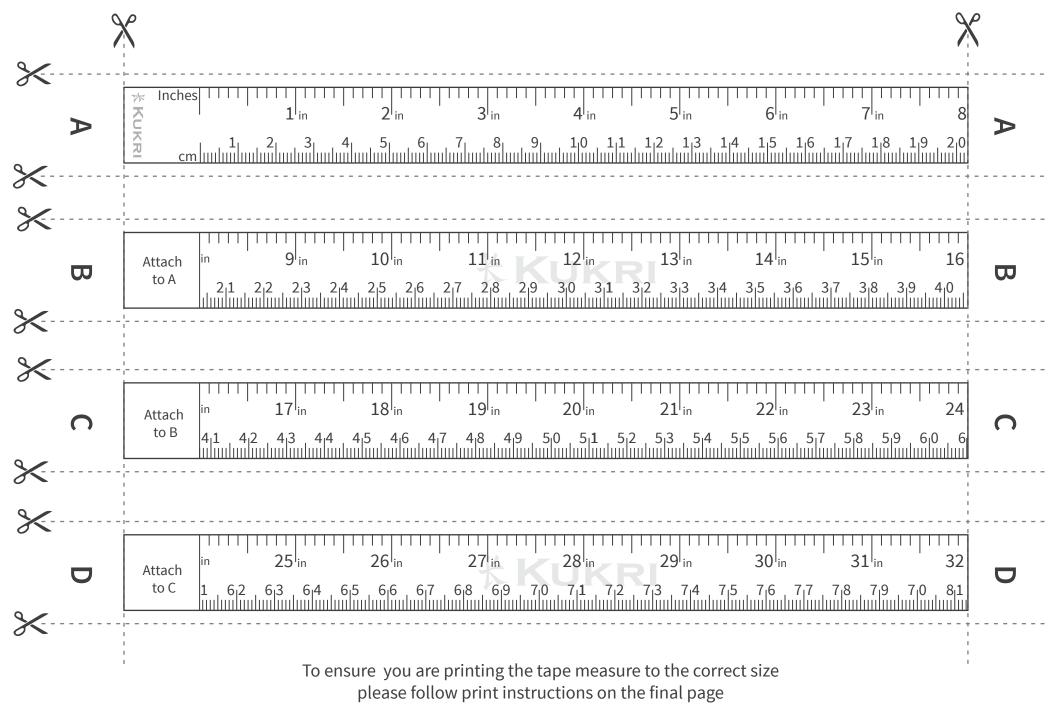
circumference back and front

Waist measurement	³ /4	⁵ / ₆	7/8	⁹ / ₁₀	¹¹ / ₁₂	¹³ / ₁₄	2XS	XS	S	Μ	L	XL	2XL	3XL
A - To Fit (body measurement) Measure your full waist and find the closest size	20in	22in	23in	24in	25in	26in	28in	30in	32in	34in	36in	38in	40in	42in

his information, drawing and design(s) are the property of Kukri Sports Ltd

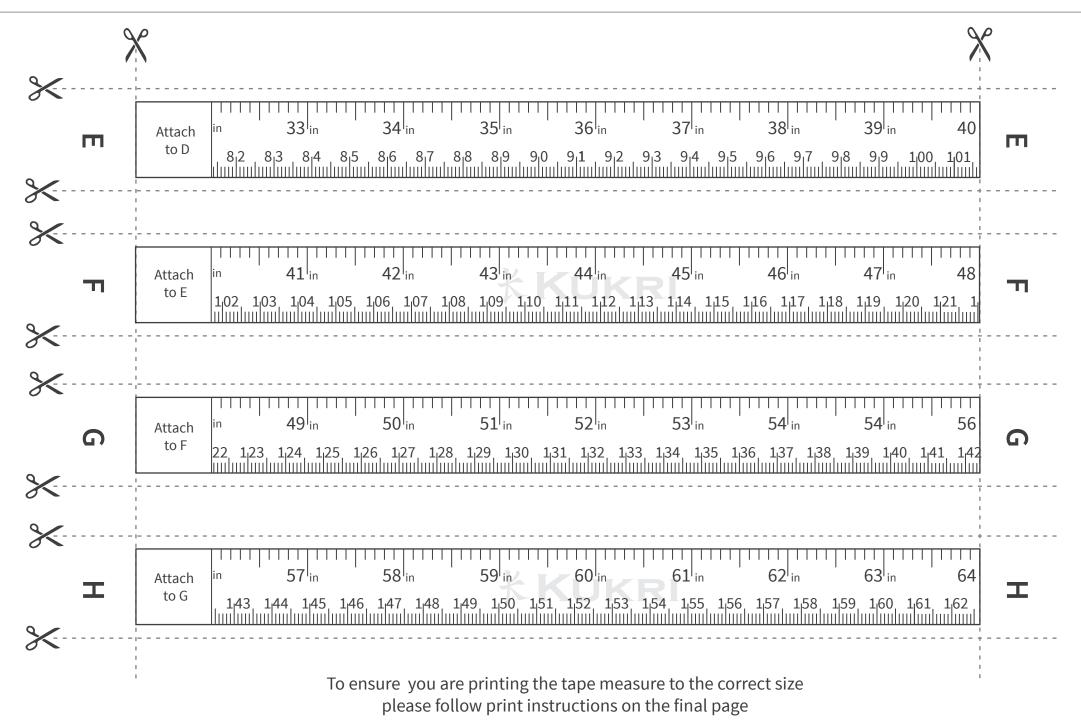
Neither the drawings nor the said design(s) may be reproduced by any third party without the prior written consent of Kukri Sports Ltd

PRINTABLE MEASURING TAPE



. 0

PRINTABLE MEASURING TAPE



It is important to us that you measure correctly and order the right size product, it's vital that you follow the the following instructions when printing your tape measure:

Depending on the version of Adobe Reader you are using, make sure 'Fit to page' or 'Shrink oversized pages to paper size' is NOT checked in the print settings.

Use the option 'Actual Size'.

If you have:

- Acrobat Reader 6 or 7: select 'None' in the drop down list next to 'Page Scaling'.
- Acrobat Reader 5: ensure that the 'Fit To Page' option is NOT checked.
- Acrobat Reader 4, ensure that the following boxes are UNCHECKED in the print dialogue box:
 - Shrink oversized pages to paper size
 - Expand small pages to paper size
 - Auto-rotate and centre